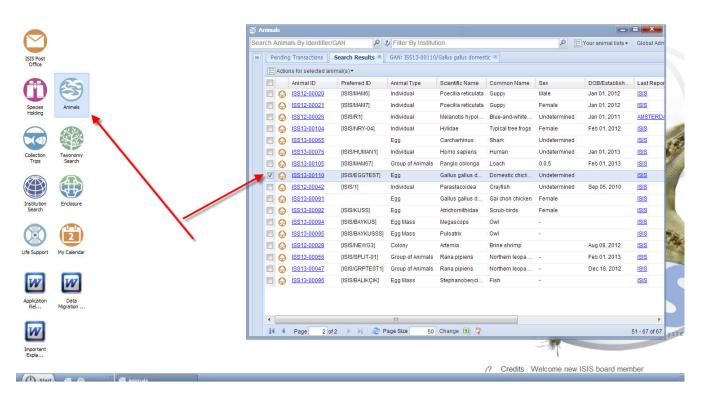




Animals-History Physical and Ownership

Physical and Ownership Grids
Contact SPECIES360 Support

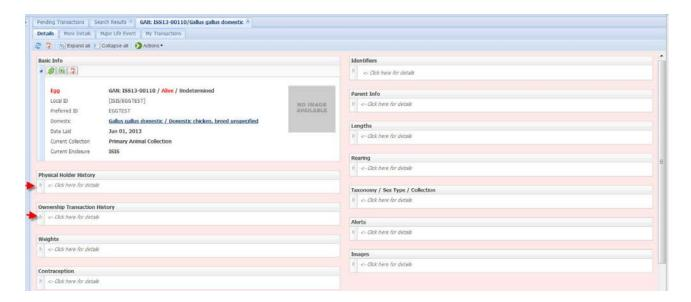
Animal History
Physical and Ownership Grids



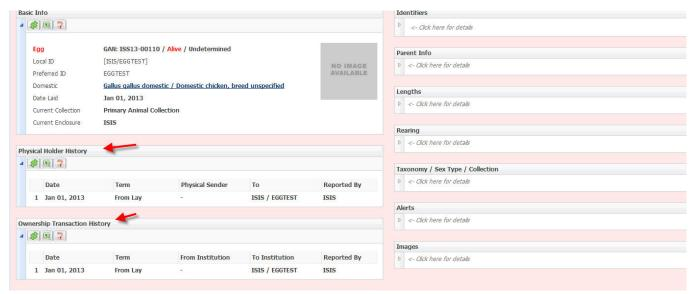
Open ZIMS Application- Go to Animals Icon-Click Search to bring up your collection-Then choose the animal you wish to bring into focus by clicking on the blue hyperlink.







With the Animal in focus-look below the Basic Info box and you will see-Physical Holder History and Ownership Transaction History-Click the arrow alongside both of these to expand the grid.



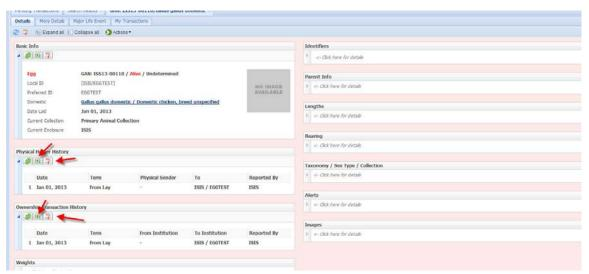
The grid will expand and show you under Physical Holder-where the animal has physically been. As an animal moves from facility to facility each physical move will be shown here.

Under Ownership Transaction History it will show you past and current ownership and any changes.

It is the mission of Species 360 to facilitate international collaboration in the collection and sharing of information on animals and their environments for zoos, aquariums and related organizations.







Notice that the information in each of these grids can be exported to an Excel file or a PDF file if you would like a hard copy of the data.

Revised 10 August 2017

* Species 360 Organizational name change added on 07/18/2016